

RevMAb Biosciences USA, Inc. 830 Dubuque Ave, South San Francisco, CA 94080, USA

Certificate of Analysis

Product: Rabbit Monoclonal Antibody

Anti-Annexin A1 Rabbit Monoclonal Antibody, Clone

RM424

Catalog No.: 31-1311-00

Lot No.:

Clone: RM424

Specificity: This antibody reacts to human Annexin A1

Application: Immunohistochemistry, Western Blot

Immunogen: A peptide corresponding to the N-terminus of human

Annexin A1

Purity: Protein A affinity purified from an animal origin–free

culture supernatant

Size: $100 \mu L$

Buffer: 50% Glycerol/PBS with 1% BSA and 0.09% sodium azide

Usage: IHC: 1:100 -1:200 dilution;

WB: 1:100 - 1:2000 dilution.

Storage and

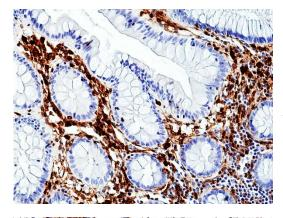
Stability:

Stable for 1 Year at -20.0°C from date of receipt.

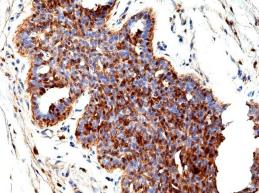
Country of Origin: U.S.A.

Intended Use: For Research Use Only Not for Diagnostic or


Therapeutic Use



Immunohistochemical staining of formalin fixed and paraffin embedded human colon tissue section using anti-Annexin A1 rabbit monoclonal antibody (Clone RM424) at a 1:100 dilution.



Immunohistochemical staining of formalin fixed and paraffin embedded human breast cancer tissue section using anti-Annexin A1 rabbit monoclonal antibody (Clone RM424) at a 1:100 dilution.



Western Blot of K562 cell lysate using anti- Annexin A1 rabbit monoclonal antibody (Clone RM424) at a 1:2000 dilution.