

RevMAb Biosciences USA, Inc. 830 Dubuque Ave, South San Francisco, CA 94080, USA

Certificate of Analysis

Product: Rabbit Monoclonal Antibody

Human IgG1 Matched Antibody Pair

Catalog No.: 31-1019-MK

Lot No.: RM117 Capture Ab:

RM129 Detection Ab: 10X Sample Diluent:

Specificity This antibody pair detects only human IgG1. It does not

react to monkey (Cyno or Rhesus) IgG, mouse IgG, rat IgG, or goat IgG. There is no cross reactivity to any

other immunoglobulins or IgG subclasses.

Application: Sandwich ELISA, or other Sandwich Assays.

Components: 1) Capture Antibody: Anti-Human IgG1 Rabbit

Monoclonal antibody, clone RM117, 100 μg at 1.0 mg/mL in 50% Glycerol/PBS with 1% BSA and

0.09% sodium azide;

 Detection Antibody: Biotin Anti-Human Ig Light Chain Rabbit Monoclonal Antibody, Clone RM129, 25 µg at 1.0 mg/mL in 50% Glycerol/PBS with 1%

25 μg at 1.0 mg/mL in 50% Glycerol/PBS w BSA and 0.09% sodium azide;

3) 10X Sample Diluent: Added to the tested sample to

reduce non-specific background and noise.

Usage: ELISA: Capture Antibody 50ng/well – 200ng/well;

Detection Antibody 0.1ug/mL - 0.5ug/mL;

Storage and

Components (1) (2) Stable for 1 Year at -20.0°C from

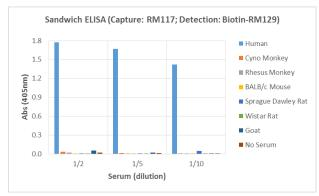
Stability: date of receipt.

Component (3) Store at 2-8°C

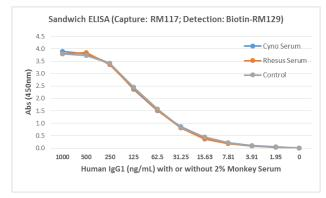
Country of Origin: U.S.A.

Intended Use: For Research Use Only Not for Diagnostic or


Therapeutic Use

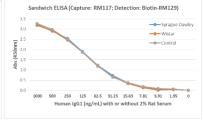


Sandwich ELISA, using RevMAb human IgG1 matched antibody pair, shows species reactivity to human only, and shows no cross-reactivity to monkey (Cyno or Rhesus), mouse IgG, rat IgG, or goat IgG.



Detection of human IgG1 in monkey serum. Sandwich ELISA using RevMAb human IgG1 matched antibody pair, followed by a HRP conjugated streptavidin.





Detection of human IgG1 in mouse or rat serum. Sandwich ELISA using RevMAb human IgG1 matched antibody pair, followed by a HRP conjugated streptavidin.