

## RevMAb Biosciences USA, Inc. 830 Dubuque Ave, South San Francisco, CA 94080, USA

## Certificate of Analysis

**Product:** Rabbit Monoclonal Antibody

Anti-TIM3 (Hepatitis A virus cellular receptor 2) Rabbit

Monoclonal Antibody, Clone RM448

**Catalog No.:** 31-1340-00

Lot No.:

Clone: RM448

**Specificity:** This antibody reacts to human TIM3 (Hepatitis A virus

cellular receptor 2)

**Application:** Immunohistochemistry, Western Blot

Immunogen: Recombinant human TIM3 (Hepatitis A virus cellular

receptor 2) protein

**Purity:** Protein A affinity purified from an animal origin–free

culture supernatant

**Size:** 100 μL

**Buffer:** 50% Glycerol/PBS with 1% BSA and 0.09% sodium azide

**Usage:** IHC: 1:100 -1:200 dilution;

WB: 1:1000 - 1:2000 dilution.

Storage and

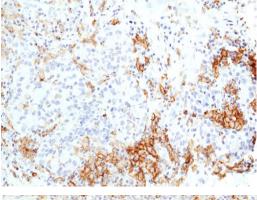
Stability:

Stable for 1 Year at -20.0°C from date of receipt.

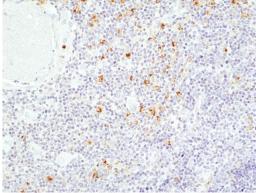
Country of Origin: U.S.A.

Intended Use: For Research Use Only Not for Diagnostic or


Therapeutic Use



Immunohistochemical staining of formalin fixed and paraffin embedded human lung cancer tissue section using anti-TIM3 rabbit monoclonal antibody (Clone RM448) at a 1:200 dilution.



Immunohistochemical staining of formalin fixed and paraffin embedded human thymus tissue section using anti-TIM3 rabbit monoclonal antibody (Clone RM448) at a 1:200 dilution.



Western Blot the lysates of Daudi cells using anti-TIM3 rabbit monoclonal antibody (Clone RM448) at a 1:1000 dilution.